

# **PORTFOLIO STRUCTURE**

31.07.2021

## Goals of the Fund

The Fund is created having in mind the clients who wish to harvest an attractive return by using the global growth of world economy, especially in the most developed economies of the world, such as the USA, Germany and Switzerland. Our goal is to achieve a similar or better result than a benchmark made of 70% Stoox Euro 50 and 30% DOWI indexes. The return will be effectuated through investing the Fund's assets into shares of large companies that create global demand and are the main driving forces of economic development. Through investing in the Fund, the clients will be able to achieve diversification of their capital and accomplish their personal financial goals, while having high liquidity of the investment. \*

## Information about the Fund

WVP Premium Name of the Fund Inception Date 25.09.2019 Currency of the shares BAM Net value Unit Price 3.278.804.05 12,0544 Total Number of Units 272.001,5748 Fund Type Accumulation RAIFFEISEN BANK DD BIH

Custody Bank Depository Centralni registar hartija od vrijednosti a.d. Banja Luka

Benchmark WVP Benchmark 20,74% Standard deviation (daily returns used sice inception)

Risk class

#### Fees Fees paid by investor.

rees pula by lilvestor.		
	up to 29,999 BAM	5,0%
	30,000 - 49,999 BAM	4,5%
	50,000-149,999 BAM	4,0%
	150,000 - 249,999 BAM	3,5%
Entry commission	250,000 - 399,000 BAM	3,0%

30,000 - 49,999 BAM	4,5%
50,000-149,999 BAM	4,0%
150,000 - 249,999 BAM	3,5%
250,000 - 399,000 BAM	3,0%
400,000 - 549,000 BAM	2,5%
550,000 - 699,999 BAM	2,0%
700,000 - 999,999 BAM	1,5%
over 1.000.000 BAM	1.0%

Fees paid by the Fund:

Custody bank fee

not chargable (0%)

2% annually 0.14% annually

WVP Pre	mium	WVP Benchmark **
1M	1,12%	1,28%
3M	5,82%	5,07%
6M	18,27%	16,68%
YTD	17,53%	15,48%
1 Year	28,74%	25,03%
3 Years	N/A	
5 Years	N/A	

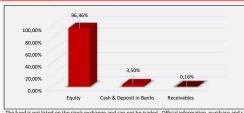
inception 20,54%

\*\*\*WP Benchmark Calculation : 30 % DOWJ / 70 % Stoxx Europe 50

Source of data: The Wall Street Journal

http://quotes.wsj.com/index/DX/SX5P/

## Exposure by Type of Instrument (% of Total Assets)



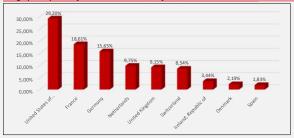
## Top 10 Holdings (% of Total Assets)

	25.52%
Goldman Sachs Group Inc/The	1,84%
ROCHE HOLDING AG-GENUSSCHEIN	1,94%
Siemens AG	1,95%
APPLIED MATERIALS INC	1,96%
NOVO NORDISK A/S-B	2,15%
TOTALENERGIE SE	2,25%
UNILEVER PLC	2,34%
LVMH MOET HENNESSY LOUIS VUI	3,07%
Nestlé AG	3,30%
ASML HOLDING	4,71%

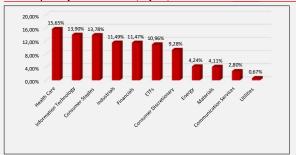
### Unit price



## Geographic Exposure of Finacial Instruments (% of NAV)



### Sectoral Exposure of Finacial Instrument (% of NAV)



## Currency Exposure of Financial Instruments (% of NAV)



The fund is not listed on the stock exchange and can not be traded. Official information, purchase and sale of units are done direct through WVP Fund Management AD Banja Luka. For purchase of units of WVP Premium please follow these payment instructions:

BAN BA39672410000852784

SWIFT SABRBA2B

INTERMEDIATE BANK DEUTOEFF

Reference No. 936 5533 00

The Portfolio Structure Report of the Fund is issued on a quarterly basis and is published on the web-site of the Company. The returns published in the report have been actually accomplished in the past and should be taken as an indicator, i.e. are not a guarantee for future returns. Detailed information on the Funds can be obtained from the Prospectus and the Statute of the Fund, published on the web-site www.wvpfondovi.ba, by phone at +387 51 267 267 or at any of the following email addresses: contact@wvpfondovi.ba.